EDUCATION AND TRAINING

INDUSTRY SNAPSHOT 2019

THE WORKFORCE

This industry covers a range of activities, separated into five groups



Preschool Education





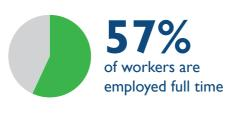




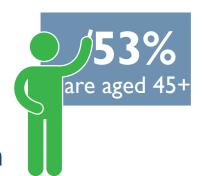


9%

of the total Tasmanian workforce




of workers are employed in **School Education**



THE INJURIES

injuries across the industry in 2019



33% of injuries over the last ten years resulted in at least one week off work

serious injuries per million hours worked 23% lower than the state average of Serious injury frequency rate only slightly lower than ten years ago but shows a 5% decrease from 2012 peak

THE PEOPLE







Occupations with the highest percentage of serious injuries





Workers 55+

reported the highest serious injury frequency rate



THE CAUSES

The most common causes of injury across the industry









ACTION AREAS

Priority conditions and causes identified in the WorkSafe Strategic Plan 2018-2023 relevant to the industry







Hazardous manual tasks



Slips, trips and falls











ww.worksafe.tas.gov.au